







<u>≡</u> V

WHAT ARE WE COVERING TODAY?



- Ensuring organizations are wellpositioned to learn and advance their work
 - Role of evidence
- Evaluation overview
 - What is it, and why it's an important tool
 - Tips on evaluating pilots
- Common pitfalls

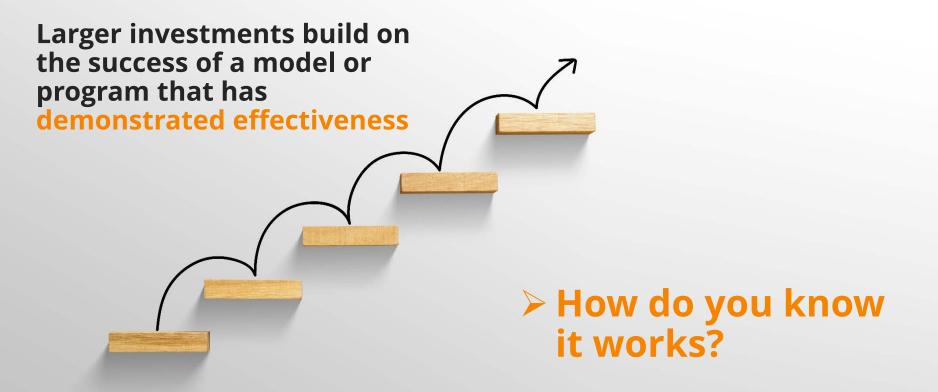


WHAT SHOULD YOU KEEP IN MIND WHEN PLANNING FOR THE FUTURE OF YOUR PILOT?



CONTEXT: EVIDENCE-BASED INVESTMENTS





-NIEEEBEN

DIFFERENT LEVELS OF EVIDENCE



1

You can
describe
what you do
and why it
matters,
logically,
coherently
and
convincingly

2

3

4

5

You capture
data that
shows
positive
change, but
you cannot
confirm you
caused this

You can
demonstrate
causality
using a
control or
comparison
group

You have one or more independent replication evaluations that confirm your conclusions

You have manuals, systems & procedures to ensure consistent replication & positive impact

Source: Puttick, R. and Ludlow, J. (2012) 'Standards of Evidence for Impact Investing.' London: Nesta



WHAT YOU NEED TO KNOW ABOUT EVALUATING PILOTS?



EVALUATION IS...



...the **systematic** gathering and interpretation of information about a program to help **decision-making**

... all about asking questions and using what you have learned to move forward





Results from evaluating your pilot can help you:

- Learn about what's working and what isn't
- Inform how you can improve
- Understand if you're getting the results you expect

- Gather evidence to help build a stronger case for expansion
- Demonstrate impact tell a better story and build support









- Be clear about what change you want to see
 - Focus on outcomes, not activities
- Ask yourself, "why are you evaluating your work?"
- Determine what you want to learn





WHAT YOU NEED TO KNOW ABOUT EVALUATING PILOTS



Pilots should tell you if this new approach is worth adopting. To make that decision, you need to know:

- o Is this more or less effective than what we've tried before?
 - ➤ To answer this, you need to **measure the degree of change** and the reach (consider things like drop-out rate, uptake).
- Is this an efficient use of resources?



HOW TO UNDERSTAND IF A CHANGE OCCURRED



Different options:

- Has someone measured this before? How? (especially if you're adapting a program)
- Measure before, during, and after
- Used mixed methods to triangulate results
 - Capture info from more than one source, in more than one way
 - Options available! So many methods to choose from
 - Look at data you already collect (intake and exit forms)
- Use a comparison group
- Discuss what else is happening that could contribute to changes





WHAT CAN YOU REALISTICALLY CAPTURE IN A PILOT EVALUATION?



Be aware that you'll only be capturing preliminary results

- Evaluation time frame is short
 - Collect data throughout!
- Focus on measuring shortterm outcomes
 - Change in skills, awareness, attitude and knowledge






PLANNING FOR THE FUTURE



Decide what's next:

- 1. Ready to grow?
- 2. Needs more testing/experimenting?

Share what you learn!





COMMON PITFALLS





OUTCOME ALIGNMENT



These two should match!

Your Program's Outcomes

- Customer service and computer skills are developed
- Participants feel prepared to engage in job search

Outcomes Identified by the Funder

- People have the skills and knowledge to achieve greater financial independence



DEMONSTRATING A POSITIVE CHANGE



Example: A parenting program aims to help new parents support their children's emotional development

Data that demonstrates a positive change

- Survey data demonstrating specific positive change
- Interview or focus group data showing positive effects on parent's abilities
- Data collected by staff using a checklist to observe & track interactions & behaviours

Data that does *not* demonstrate a positive change

- Anecdotes
- Comments about satisfaction
- # people that participated
- Non-specific or vague survey data
- Satisfaction data

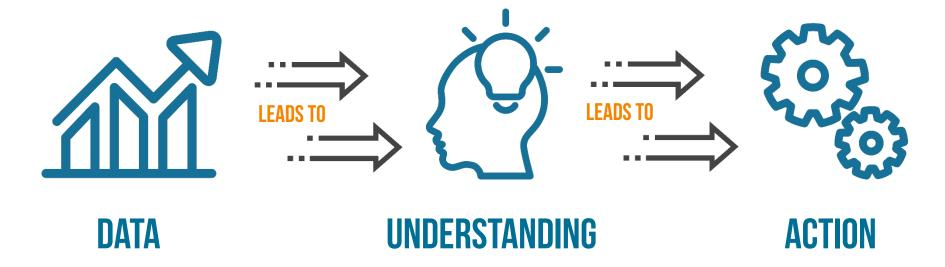
Data that demonstrates need

- # or % of parents that are stressed or struggling
- # children with low skills
- # children at risk
- Community needs assessment





Evaluation doesn't just happen at the end! It's hard to get good insights, if you don't have the right plan in place to collect the data you need





DID YOU KNOW:

YOU CAN APPLY FOR UP TO 10% OF YOUR OTF GRANT APPLICATION BUDGET TOWARD YOUR OWN EVALUATION?



SHARE



resources and ideas

with a growing group of peers, leaders, and experts.

DISCUSS

a wide range of topics,

issues, and best practices.



LEARN



from each other

and help make our communities brighter together.



WANT TO LEARN MORE?







https://otf.ca/knowledge

Still not sure how to proceed?
Call our Support Centre 1 800 263-2887 or 416 963-4927
Email Stacey: smcdonald@otf.ca

QUESTIONS?

